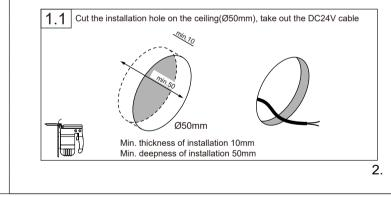


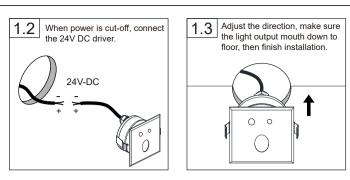
SERIES	CUT-OUT	SERIES	CUT-OUT
DR00601	Ø50mm	DR00603	Ø50mm
DR00602	Ø50mm	DR00604	Ø50mm
DR00607	Ø50mm	DR00609	Ø50mm
DR00608	Ø50mm	DR00610	Ø50mm

Before installation, please read this installation instructions carefully. 1. The installation should be operated by professional electrician;

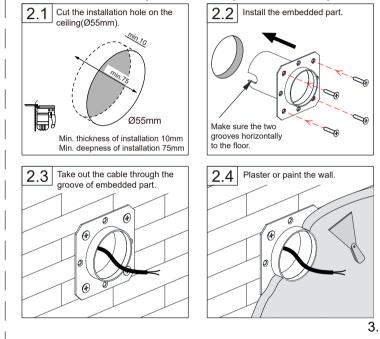
- 2. Please make sure to use DC 24V driver, it's forbidden to use other drivers such as AC220-240V:
- 3. Do not operate with wet hands, which might get an electric shock;
- 4. When start installation, turn off all electricity, once finish installation, make sure "+ -" connection is right, then turn on;
- 5. Please do not disassemble product, or maintain product forcibly;
- 6. Once product is operating abnormally, please turn off immediately, do not touch with hands in order to avoid electric shock.

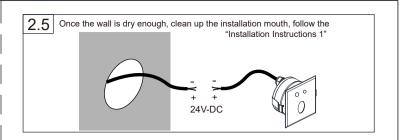
## Installation Instructions (without embedded part of installation)



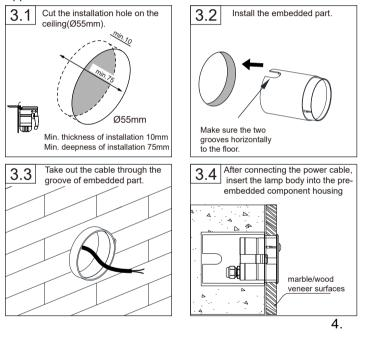


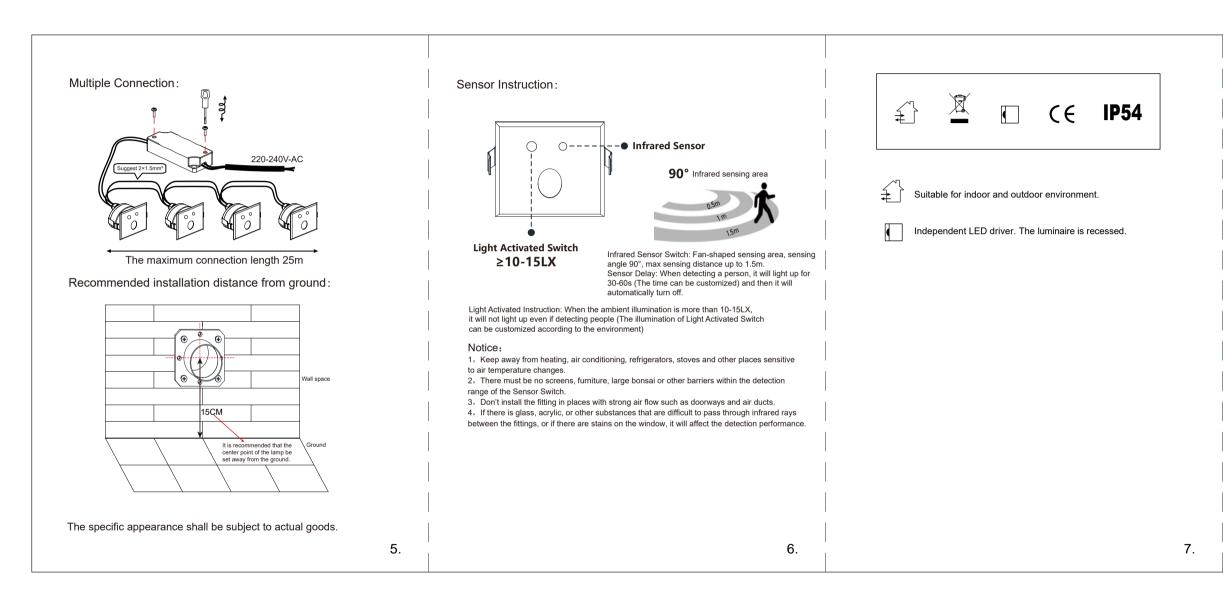
Installation Instructions(with embedded part of installation)





## Installation with embedded parts - no puttying required, applicable to marble/wood veneer surfaces







8.